

AIR DUCT THERMOSTAT, IP54

TZ

FUNCTION APPLICATIONS

Temperature monitoring in air or non aggressive gas ducts. Temperature monitoring and safety protection with manual reset (double models) and commutation of the contact. Well-suited for heating, cooling and air conditioning systems and general applications in domestic and industrial areas.

TYPE	RANGE	DIFFERENTIAL RANGE K	MAX. BULB TEMP. ©C	FUNCTION	SPRING LENGTH mm
TZ090U	0+90	4±1	120	TR	200/Ø21
TZR6585	+65+85	20±5	125	TB	200/Ø21

Accessorio	DBZ-25 - Spiral protection bracket for capillary
------------	--

Note: the thermostats are supplied with spiral protection bracket model DBZ-25

U models with range under the cover

TR with SPDT contact

TB manual maximum reset

The unit can be resetted only if the temperature drops the setpoint minus the value of differential.

TECHNICAL DATA WIRING DIAGRAM

Sensitive element: liquid-filled coiled copper bulb with 200 mm

protection spring and mounting bracket

Contacts: dust-tight microswitches with SPDT contacts

(heat/cool)

Switch capacity: see wiring diagrams
Differentials: see schedule
Working: -35...+65 °C

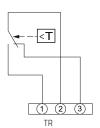
10...90% r.h. (without condensing)

Storage -20...+70 °C < 95% r.h.

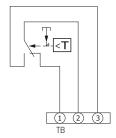
Housing: Bayblend base, ABS cover

Protection: IP54, class I Size: 108 x 70 x 72 mm

Weight: 590 g

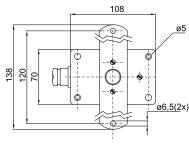


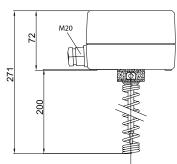
NC 250 Vac 16 (6) A NO 250 Vac 6 (4) A



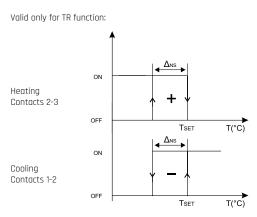
NC 250 Vac 16 (2,5) A NO 250 Vac 0,5 A

DIMENSIONS (mm)





Logic activation:



Ans: differential in the stage Tser: setting setpoint ON: closed contact OFF: open contact